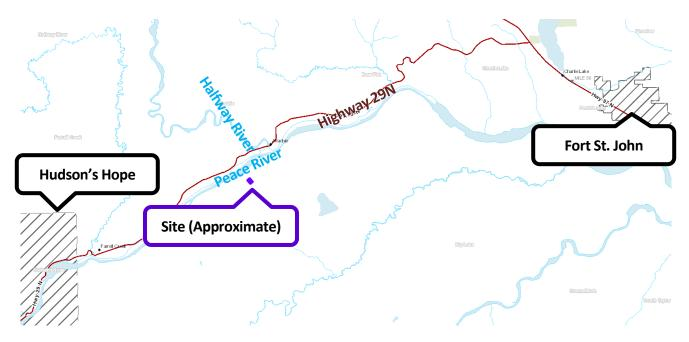

Location: Boudreau Lake area




Aerial imagery



Official Community Plan: Outside PRRD Planning Area



Zoning: Outside PRRD Planning Area



Agricultural Land Reserve: Within



CLI Soil Classification: $3^7 \times 4^3 \text{W}$

